

Hospitality solution

Contents

01-18	Electric Kettles & Trays
19-20	Welcome Trays
21-26	Ironing Centres
27-32	Hair Dryers
33-40	Room Safes
41-42	Minibars-Compressor Series
43-44	Minibars-Absorption Series
45-46	Minibars:Thermoelectric Series
47-48	Minibars-Absorption Series
49-50	Magnifying Mirrors
51-52	Weighing Scales
53-56	Emergency Torches
57-58	Docking Stations & Alarm Clocks
59-64	Room Bins
65-66	Lobby Bins
67	Public Area Bins
68	Ice Buckets
69-70	Leather Products Miffy Series
	· · · · · · · · · · · · · · · · · · ·
71-72	Symbol & Classic Coffee Series
73	Black Plus Series
74	Element Series
75	Combination Series

76	Bamboo Series
77-78	Leather & Wooden Products
79-80	Amenities Holders-Resin Realace Series
81	Acrylic Matt Black Series
82	Acrylic Glossy White Series
83	Acrylic Marble Series
84	Acrylic Magic Series
85	Resin Glossy Black Series
86	Resin White Crystal Series
87-88	Baby Cribs
89-90	Luggage Racks
91-92	Wooden Hangers
93-94	Rollaway Extra Beds
95-96	Sign Stands
97-98	Luggage Carts
99-100	Stanchions & Umbrella Racks
101-102	Room Service & Housekeeping Trolleys
103-104	Linen Trolleys & Cleaning Carts
105-108	Bathroom Hardwares
109-110	Bottle Brackets
111-112	Soap Dispensers & Umbrellas
113-114	Part of References



We Are Proud To Serve


















































































100+Countries

3000+ Hotels



Electric Kettles & Trays



EN80D40

Nespresso coffee machine

Features: Compact and lightweight design User friendly Weight: 2.4kg Water capacity 700ml Product size: W130×D320×H230 220-240V 50/60Hz 1260W CE approved

Art.	Specifications	Color
ES6344	Leatherette kettle tray W300×D400×H90mm	Grey
ES6343	Leatherette ketle tray W300×D200×H80mm	Black







ES6344



1		

ES1025.AT

Art.	Specifications	Color
ES1026.AT	One tray plus one kettle ES1026 electric kettle/ES6344 kettle tray	Grey
ES1025.AT	One tray plus one kettle ES1025 electric kettle/ES6344 kettle tray	Grey
ES1026.VT	One tray plus one kettle ES1026 electric kettle/ES6343 kettle tray	Black
ES1025.VT	One tray plus one kettle ES1025 electric kettle/ES6343 kettle tray	Black



ES6343



ES1025.VT



ES1026.VT

Electric Kettles & Trays

Features:

0.6L capacity
Double wall for touching safely
#304 stainless steel seamless inner tank
Concealed heating element
360 degree rotation and cordless
Auto shut-off, boil dry protection
Strix controller
Water level gauge
Power indicator light
Energy saving 800W
UK or Euro plug
CE,ROHS,REACH,LFGB approved

Art.	Specifications	Color
ES1026.MBK	220-240V 50/60Hz 800W	Matt black



ES1026.MBK



Unique indicator light



Water level gauge



S/S inner lid



#304 s/s seamless inner tank



Strix controller



Easy push button





Art.	Specifications	Color
ES6415	Coffee mug, Ф72×H88mm	Black
ES6413	Coffee spoon,L118×W22mm	Polished



ES1026.GT



ES1026.DT



ES1026.IT

Art.	Specifications	Color
ES1026.GT	One tray plus one kettle ES6359 kettle tray/ES1026 electric kettle	Matt black
ES1026.DT	One tray plus one kettle ES6357 kettle tray/ES1026 electric kettle	Matt black
ES1026.IT	One tray plus one kettle ES6360 kettle tray/ES1026 electric kettle	Matt black
ES6359	Kettle tray,L255×W255×H33mm	Matt black
ES6357	Kettle tray,L285×W190×H60mm	Matt black
ES6360	Kettle tray,L365×W240×H27mm	Matt black



ES1026.ET



ES6350

ES1026.BT



ES1026.KT

Art.	Specifications	Color
ES1026.ET	Two trays plus one kettle ES6352 kettle tray/ES6334 sachet tray ES1026 electric kettle	Brown
ES1026.BT	One tray plus one kettle ES6350 kettle tray/ES1026 electric kettle	Brown
ES1026.KT	One tray plus one kettle ES6347 kettle tray/ES1026 electric kettle	Matt black
ES6352	Kettle tray,L360×W280×H30mm	Brown
ES6350	Kettle tray,L490×W200×H30mm	Brown
ES6347	Kettle tray,L465×W225×H27mm	Matt black

Electric Kettles & Trays Electric Kettles & Trays

Features:

0.6L capacity Double wall for touching safely #304 stainless steel seamless inner tank Concealed heating element 360 degree rotation and cordless Auto shut-off, boil dry protection Strix controller Water level gauge Power indicator light Energy saving 800W UK or Euro plug CE,RoHS,REACH,LFGB approved

Art.	Specifications	Color
ES1026	220-240V 50/60Hz 800W	lvory



ES1026



Unique indicator light



Water level gauge



S/S inner lid



#304 s/s seamless inner tank



Strix controller



Easy push button



ES1026.RT













Art.	Specifications	Color
ES6411	Coffee mug,Φ75×H82mm	White
ES6413	Coffee spoon,L118×W22mm	Polished

Art.	Specifications	Color
ES1026.RT	One tray plus kettle ES6358 kettle tray/ES1026 electric kettle	Natural
ES1026.ST	Two trays plus one kettle ES6351 kettle tray/ES6338 sachet tray ES1026 electric kettle	Natural
ES6351	Kettle tray,L360×W280×H30mm	Natural
ES6358	Kettle tray,L255×W255×H33mm	Natural

Art.	Specifications	Color
ES1026.KT.IV	One tray plus kettle ES6347 kettle tray/ES1026 electric kettle	Ivory
ES1026.NT	One tray plus kettle ES6349 kettle tray/ES1026 electric kettle	Natural
ES6347	Kettle tray,L465×W225×H27mm	Ivory
ES6349	Kettle tray,L490×W200×H30mm	Natural

Electric Kettles & Trays Electric Kettles & Trays

Features:

0.8L capacity Strix controller Water level gauge Power indicator light Concealed heating element 360 degree rotation and cordless Auto shut-off, boil dry protection #304 stainless steel with brushed finish UK or Euro plug CE approved

Art.	Specifications	Color
ES1025	220-240V 50/60Hz 1200W	Brushed











Color

Black

Black

Black









Specifications

Leatherette minibar tray L460×W360×H50mm

Leatherette sachet tray L160×W130×H35/55mm



Art.	Specifications	Color
ES1025.IT	One tray plus one kettle ES6360 kettle tray/ES1025 electric kettle	Matt black
ES6360	Kettle tray,L365×W240×H27mm	Matt black















Art.	Specifications	Color
ES1025.ST	Two trays plus one kettle ES6351 kettle tray/ES6338 sachet tray ES1025 electric kettle	Natural
ES1025.NT	One tray plus one kettle ES6349 kettle tray/ES1025 electric kettle	Natural
ES1025.KT	One tray plus one kettle ES6347 kettle tray/ES1025 electric kettle	Black
ES6351	Kettle tray,L360×W280×H30mm	Natural
ES6349	Kettle tray,L490×W200×H30mm	Natural
ES6347	Kettle tray,L465×W225×H27mm	Black

Art.	Specifications	Color
ES1025.ET	Two trays plus one kettle ES6352 kettle tray/ES6334 sachet tray ES1025 electric kettle	Brown
ES1025.BT	One tray plus one kettle ES6350 kettle tray/ES1025 electric kettle	Brown
ES1025.WT	One tray plus one kettle ES6348 kettle tray/ES1025 electric kettle	Black
ES6352	Kettle tray,L360×W280×H30mm	Brown
ES6350	Kettle tray,L490×W200×H30mm	Brown
ES6348	Kettle tray,L465×W225×H27mm	Black

ES1025.LT

ES6341

ES6342

Electric Kettles & Trays

Features:

CE CB approved

09

0.8L capacity
Double wall design for touching safely
#304 stainless steel seamless inner tank
Concealed heating element
360 degree rotation and cordless
Auto shut-off, boil dry protection
Easy opening lid
Water level gauge
ON/OFF indicator light
UK or Euro plug

Art.	Specifications	Color
ES1016	220-240V 50/60Hz 1000W	Matt black



ES1016



Water level gauge



#304 s/s inner lid



#304 s/s seamless inner tank



Controller lifespan is over 8000 times



Illuminated power switch



Easy pour spout



ES6360







ES1016.KT





Art.	Specifications	Color
ES1016.IT	One tray plus one kettle ES6360 Kettle tray/ES1016 electric kettle	Matt black
ES1016.KT	One tray plus one kettle ES6347 Kettle tray/ES1016 electric kettle	Matt black
ES6360	Kettle tray,L360×W230×H25mm	Matt black
ES6347	Kettle tray,L465×W225×H27mm	Matt black

Art.	Specifications	Color
ES1016.ET	Two trays plus one kettle ES6352 kettle tray/ES6334 sachet tray ES1016 electric kettle	Brown
ES1016.BT	One tray plus kettle ES6350 Kettle tray/ES1016 electric kettle	Brown
ES6352	Kettle tray,L360×W280×H30mm	Brown
ES6350	Kettle tray,L490×W200×H30mm	Brown

Electric Kettles & Trays

Features:

CE CB approved

0.8L capacity
Double wall design for touching safely
#304 stainless steel seamless inner tank
Concealed heating element
360 degree rotation and cordless
Auto shut-off, boil dry protection
Concealed steam hole, cleaner inner tank
Metalized chrome finish handle, more fashionable
Strix controller
Water level gauge
ON/OFF indicator light
UK or Euro plug





ES1027









ES102/.D



Unique indicator light



Water level gauge



S/S inner lid



#304 s/s seamless inner tank



Strix controller



Concealed steam hole





ES1027.IT





Art.	Specifications	Color
ES6415	Coffee mug,Φ72×H88mm	Black
ES6413	Coffee spoon,L118×W22mm	Polished

Art.	Specifications	Color
ES1027.ET	Two trays plus one kettle ES6352 kettle tray/ES6334 sachet tray ES1027 electric kettle	Brown
ES1027.IT	One tray plus one kettle ES6360 kettle tray/ES1027 electric kettle	Matt black
ES6352	Kettle tray,L360×W280×H30mm	Brown
ES6360	Kettle tray,L365×W240×H27mm	Matt black

Art.	Specifications	Color
ES1027.BT	One tray plus one kettle ES6350 kettle tray/ES1027 electric kettle	Brown
ES1027.DT	One tray plus one kettle ES6357kettle tray/ES1027 electric ketle	Matt black
ES6350	Kettle tray,L490×W200×H30mm	Brown
ES6357	Kettle tray,L285×W190×H60mm	Matt black

Electric Kettles & Trays Electric Kettles & Trays

Features:

1.0L capacity Concealed heating element 360 degree rotation and cordless Auto shut-off, boil dry protection Water level window Power indicator light #304 stainless steel with brushed finish UK or Euro plug CE approved

Art.	Specifications	Color
ES1012	220-240V 50/60Hz 1500W	Brushed



ES1012







Security system



Security system





Security system



ES6334







Art.	Specifications	Color
ES1012.ST	Two trays plus one kettle ES6351 kettle tray/ES6338 sachet tray ES1012 electric kettle	Natural
ES1012.ET	Two trays plus one kettle ES6352 kettle tray/ES6334 sachet tray ES1012 electric kettle	Brown
ES6351	Kettle tray,L360×W280×H30mm	Natural
ES6352	Kettle tray,L360×W280×H30mm	Brown
ES6412	Coffee cup/ saucer Φ75×H57mm/Φ133×H18mm	White

ES1012.ET

Art.	Specifications	Color
ES1012.NT	One tray plus one kettle ES6349 kettle tray/ES1012 electric kettle	Natural
ES1012.BT	One tray plus one kettle ES6350 kettle tray/ES1012 electric kettle	Brown
ES6349	Kettle tray,L490×W200×H30mm	Natural
ES6350	Kettle tray,L490×W200×H30mm	Brown

Art.	Specifications	Color
ES1012.KT	One tray plus one kettle ES6347 kettle tray/ES1012 electric kettle	Black
ES1012.WT	One tray plus one kettle ES6348 kettle tray/ES1012 electric ketle	Black
ES6347	Kettle tray,L465×W225×H27mm	Black
ES6348	Kettle tray,L465×W225×H27mm	Black

Electric Kettles & Trays

Features:

1.OL capacity
Double wall design for touching safely
#304 stainless steel seamless inner tank
Concealed heating element
360 degree rotation and cordless
Auto shut-off, boil dry protection
Easy opening lid
Water level window
ON/OFF indicator light
UK or Euro plug
CE CB approved
220-240V,50/60Hz, 1000W

Art.	Specifications	Color
ES1015	220-240V 50/60Hz 1000W	Black



ES1015



ON/OFF indicator light



Water level window



#304 s/s inner lid



#304 s/s seamless inner tank



Controller lifespan is over 8000 times



Easy push button



Art.	Specifications	Color
ES1015.WT	One tray plus one kettle ES6348 kettle tray/ES1015 electric kettle	Black
ES6348	Kettle tray,L465×W225×H27mm	Black







Security system



Security system





Art.	Specifications	Color
ES1015.ST	Two trays plus one kettle ES6351 kettle tray/ES6338 sachet tray ES1015 electric kettle	Natural
ES1015.NT	One tray plus one kettle ES6349 kettle tray/ES1015 electric kettle	Natural
ES6351	Kettle tray,L360×W280×H30mm	Natural
ES6349	Kettle tray,L490×W200×H30mm	Natural

Art.	Specifications	Color
ES1015.ET	Two trays plus one kettle ES6352 kettle tray/ES6334 sachet tray ES1015 electric kettle	Brown
ES1015.BT	One tray plus one kettle ES6350 kettle tray/ES1015 electric kettle	Brown
ES6352	Kettle tray,L360×W280×H30mm	Brown
ES6350	Kettle tray,L490×W200×H30mm	Brown

Electric Kettles & Trays Electric Kettles & Trays

Features:

0.8L capacity Concealed heating element 360 degree rotation and cordless Auto shut-off, boil dry protection Replaceable filter Water level window Power indicator light UK or Euro plug CE,RoHS,REACH,LFGB approved

Art.	Specifications	Color
ES1019	0.8L,220~240V,50/60Hz,1200W	lvory



ES1019



Concealed heating element 360 degree rotation and cordless Auto shut-off, boil dry protection Replaceable filter Water level window Power indicator light UK or Euro plug CE,RoHS,REACH,LFGB approved

Art.	Specifications	Color
ES1018	0.8L,220~240V,50/60Hz,1200W	Black



ES1018







ES1018.MT





Security system



ES1019.HT Ivory ES1019.MT Ivory One tray plus one kettle ES6347 kettle tray/ES1019 electric kettle ES1019.KT Ivory ES6347 Kettle tray,L465×W225×H27mm Ivory ES6353 Main tray,L395×W185×H20mm Ivory ES6354 Sachet tray,L170×W120×H25/38mm Ivory ES1019.HT

Art.





ES1018.HT

Art.	Specifications	Color
ES1018.HT	Three trays plus one kettle ES6332 main tray/ES6333 service tray ES6334 sachet tray/ES1018 electric kettle	Black
ES1018.MT	Two trays plus one kettle ES6355 main tray/ES6356 sachet tray ES1018 electric kettle	Black
ES1018.KT	One tray plus one kettle ES6347 kettle tray/ES1018 electric kettle	Black
ES6347	Kettle tray,L465×W225×H27mm	Black
ES6355	Main tray,L395×W185×H20mm	Black
ES6356	Sachet tray,L170×W120×H25/38mm	Black

Specifications

Color

Welcome Trays Welcome Trays



Features:

Elegant design Easy to clean 100% food safe melamine material Fit different model kettles Available in black and ivory colours





ES6336

Art.	Specifications	Color
ES6336	Main tray,L385×W308×H22mm	lvory



ES6331

Main tray L385×W308×H22mm Black



ES6333

Service tray L335×W132×H11mm Black



ES6334

Sachet tray L155×W115×H30/50mm Black



Features:

Elegant design Easy to clean 100% food safe melamine material Fit different model kettles Available in black and ivory colours



ES6355

Main tray L395×W185×H20mm Black



100% food safe melamine material Fit different model kettles Available in black and ivory colours

Features: Elegant design Easy to clean

ES6356

Sachet tray L170×W120×H25/38mm Black



Features:

Elegant design Easy to clean 100% food safe melamine material Fit different model kettles Available in black and ivory colours



ES6353

Main tray L395×W185×H20mm Ivory



ES6356

Sachet tray L170×W120×H25/38mm Ivory



ES6335

Main tray L385×W308×H22mm lvory



ES6337

Service tray L335×W132×H11mm



ES6338

Sachet tray L155×W115×H30/50mm Ivory

Ironing Centres

Hotel Steam Master Full-funtion & Powerful

Features:

Hotel steam master, safe and powerful
Safe auto shut-off system:
-horizontal position after 30 seconds
-vertical position after 8 minutes
Ceramic soleplate
Dry/steam/spray/blast/anti-drip/self-clean functions
ON and READY indicator light
2.5m power cord
UK or Euro plug
CE GCC approved



eramic Soleplate

Art.	Specifications	Color
ES2016	Dry/steam,220-240V,2000W	Black











Capter World steam market

ES2016





Hotel and some

ES2014/Silver

ES2014/Black

Features:

Specially designed for hotel use
Safe auto shut-off system:
-horizontal position after 30 seconds
-vertical position after 8 minutes
Non-stick soleplate
ON and READY indicator light
Dry/steam/spray/blast functions
2m power cord
UK or Euro plug
CE approved

Art.	Specifications	Color
ES2014	Dry/steam,220V-240V,1600W	Silver/Black

Ironing Centres Ironing Centres

Features:

Compact iron organizer, space saving High temperature resistant up to 220 degrees Multi-purpose, both for iron storing and board hanging Install to EASTON boards ES2208 and ES2209 to be a set Fit most iron sizes Black colour









ES2027.IH

Features:

Features:

Easy board storage

Art.

ES2025

Black and white colours

Iron organizer Heat resistant Fit most iron sizes Mount with hook for easy board storage Black and white colours

Durable 18-gauge steel, powder coated finish

Mounted on wall or inside the wardrobe

All installation hardwares are included



Specifications

Width 155mm

Color

White/Black



Hang-up hook for board storage





ES2025

Hang-up hook for board storage







Features:

Features:

ES2209.BC

Scorch resistant, safe and durable

High density felt, more protection Black and silver colours

Steel mesh top for easy steam permeability Heat resistant iron rest Double T leg and tubular construction 7 level height adjustment up to 79cm Non-slip end caps on each leg for extra stability Mechanism locking system Scorch resistant metalized cover Black and silver colours

Art.	Specifications	Color
ES2205	Ironing surface:L930×W310mm Folded size:W320×H1230mm	Black
ES2206	Ironing surface:L930×W310mm Folded size:W320×H1230mm	Silver







Scorch resistant material




Black

Silver

100% cotton cover with metalized finish One-piece design,easy replacement

Art. Specifications Color ES2201.BC Fit ironing surface:L915×W320mm Black ES2202.BC Fit ironing surface:L915×W320mm Silver ES2205.BC Fit ironing surface:L930×W310mm Black ES2206.BC Fit ironing surface:L930×W310mm Silver ES2208.BC Fit ironing surface:L1100×W340mm

Fit ironing surface:L1100×W340mm



ES2201.BC/ES2202.BC ES2205.BC/ES2206.BC ES2208.BC/ES2209.BC

Ironing Centres Ironing Centres

Features:

Steel mesh top for easy steam permeability Heat resistant iron rest

Double V leg and tubular construction, more stable

7 level height adjustment up to 83cm Non-slip end caps on each leg for extra stability


Mechanism locking system

Scorch resistant metalized cover

Black and silver colours

Art.	Specifications	Color
ES2201	Ironing surface:L915×W320mm Folded size:W335×H1300mm	Black
ES2202	Ironing surface:L915×W320mm Folded size:W335×H1300mm	Silver









Art.	Specifications	Color
ES2203	Ironing surface:L765×W310mm Open size:L945×W310×H160mm Folded size:W310×H770MM/830mm(include hook)	Black



Features:

Specially designed for hotel guest room Steel mesh top for easy steam permeability

Lightweight and compact for easy hang-up wardrobe storage

V leg and tubular construction, more stable 7 level height adjustment up to 87cm

Non-slip end caps on each leg for extra stability

Detachable iron holder for packing space saving, power cable tidy

Scorch resistant metalized cover

Art.	Specifications	Color
ES2208	Ironing surface:L1100×W340	Black cover
ES2209	Ironing surface:L1100×W340	Silver cover
ES2208.IS	One ES2208 ironing board One ES2014/ES2016 steam iron One ES2023 iron holder	Black
ES2209.IS	One ES2209 ironing board One ES2014/ES2016 steam iron One ES2023 iron holder	Silver

















High temperature ES2027 smart iron holder resistant





25 26



Features:

Anti-pinch folding design Anion 1875W for better hair caring Three speed settings with cold shot Thermostatic hair care system, more comfortable to use Removable air collecting nozzle, faster hair drying Integrated over-heating and circuit safety protection Coil cord with BS/VDE plug Matt black finish CE CB GCC approved

Art.	Specifications	Color
ES5512	220-240V 50/60Hz 1875W	Matt black











Features: Handheld design for drawer storege Long-life AC motor 6 heat settings with cold shot Integrated over-heating and circuit safety protection Removable nozzle and filter Coil cord with BS/VDE plug Matt black finish CE approved

Art. Specifications Color ES5503 220-240V 50/60Hz 1800W Matt black











Hair Dryers

Features:

Two heat settings with cold shot
Over-heating and circuit protection
Safety switch, press to work, release to stop
Spiral cord with good flexibility
Double insulation class II
CE CB GCC approved

Art.	Specifications	Color
ES5526	220-240V 50/60Hz 1600W	White
ES5527	220-240V 50/60Hz 1600W	Black





Features:

Non-woven and velvet materials
Canvas is also available on request
Customized size and logo as per requirement
Standard colors ivory and black
Grey,coffee and other colors are available to choose

Art.	Specifications	Color
ES4551	Non-woven with logo printing W300×H350mm	Ivory
ES4552	Non-woven with logo printing W360×H380mm	Black
ES4553	Velvet with logo embroidery W300×H350mm	lvory
ES4554	Velvet with logo embroidery W360×H380mm	Black

Storage bags for drawer solution





ES4553



ES4552





ES5511.GD

Features:

Simple folding design
Removable nozzle
Double insulation class II
Two heat settings with cold shot
Safety switch
-press to work,release to stop
Over-heating and circuit protection
1.6m straight cord with BS/VDE plug
Gold chrome finish
CE CB GCC approved
220-240V,50/60Hz,1600W



ES5511.BU

Features:

Simple folding design
Removable nozzle
Double insulation class II
Two heat settings with cold shot
Safety switch
-press to work,release to stop
Over-heating and circuit protection
1.6m straight cord with BS/VDE plug
Blue chrome finish
CE CB GCC approved
220-240V,50/60Hz,1600W



ES5511

Features:Simple folding design

Removable nozzle
Double insulation class II
Two heat settings with cold shot
Safety switch
-press to work,release to stop
Over-heating and circuit protection
1.6m straight cord with BS/VDE plug
Silver chrome finish
CE CB GCC approved
220-240V,50/60Hz,1600W

Hair Dryers Hair Dryers







Features:

Handheld design Simple and fashionable High power of 1800W with ionic technology Removable heat insulation nozzle Hi & low two speed settings with cool function Integrated over heating & circuit protection Metalized chrome finish rear cover and button 1.8m straight power cord with binding belt Matt grey color CE CB GCC approved 220-240V 50/60Hz 1800W



Features:

Handheld design Simple and fashionable High power of 1800W with ionic technology Removable heat insulation nozzle Hi & low two speed settings with cool function Integrated over heating & circuit protection Metalized chrome finish rear cover and button 1.8m straight power cord with binding belt Matt black color CE CB GCC approved 220-240V 50/60Hz 1800W



Features:

Handheld design Simple and fashionable High power of 1800W with ionic technology Removable heat insulation nozzle Hi & low two speed settings with cool function Integrated over heating & circuit protection Metalized chrome finish rear cover and button 1.8m straight power cord with binding belt Matt black color CE CB GCC approved 220-240V 50/60Hz 1800W



ES5515.GY

Features: Foldable design Simple and fashionable High power of 1800W with ionic technology Removable heat insulation nozzle Hi & low two speed settings with cool function Integrated over heating & circuit protection Metalized chrome finish rear cover and button 1.8m straight power cord with binding belt Matt grey color CE CB GCC approved 220-240V 50/60Hz 1800W



ES5515.GD


Features: Foldable design Simple and fashionable High power of 1800W with ionic technology Removable heat insulation nozzle Hi & low two speed settings with cool function Integrated over heating & circuit protection Metalized chrome finish rear cover and button 1.8m straight power cord with binding belt Matt black color CE CB GCC approved 220-240V 50/60Hz 1800W



ES5515

Features: Foldable design

Simple and fashionable High power of 1800W with ionic technology Removable heat insulation nozzle Hi & low two speed settings with cool function Integrated over heating & circuit protection Metalized chrome finish rear cover and button 1.8m straight power cord with binding belt Matt black color CE CB GCC approved 220-240V 50/60Hz 1800W





Features:

Blue backlit keypad
Large LED display
Visual and audio operating signals
Internal LED light
Low battery indicator
4-6 digits code
Mechanical key override
Emergency handheld override for safe opening
200 last events audit trail
Automatic lockout for 15 minutes after 4 tries
External backup power and CEU interface(Type-C)
Protection carpet(Included)
Scratch resistant powder coat finish
Standard colors black and grey

Specifications:

Operated 4× AA battery cells(Included)
Two 20mm diameter hardened steel locking bolts
Ext.dimension:W420 x D370 x H200mm
Fit 15" lanton



Electronic handheld override for no battery power opening and audit functions









ES1037.GD

Room Safes Room Safes





Features:

Blue backlit keypad
Large LED display
Visual and audio operating signals
Internal LED light
Low battery indicator
4-6 digits code
Mechanical key override
Emergency handheld override for safe opening
200 last events audit trail
Automatic lockout for 15 minutes after 4 tries
External backup power and CEU interface(Type-C)
Protection carpet(Included)
Scratch resistant powder coat finish
Standard colors black and grey

Specifications:

Operated 4×AA battery cells(Included)
Two 20mm diameter hardened steel locking bolts
Ext.dimension: W400 x D350 x H127mm
Fit 15" laptop



Electronic handheld override for no battery power opening and audit functions





Features:

Blue backlit keypad
Large LED display
Visual and audio operating signals
Internal LED light
Low battery indicator
4-6 digits code
Mechanical key override
Emergency handheld override for safe opening
200 last events audit trail
Automatic lockout for 15 minutes after 4 tries
External backup power and CEU interface(Type-C)
Protection carpet(Included)
Scratch resistant powder coat finish
Standard colors black and grey



Operated 4×AA battery cells(Included)
Two 20mm diameter hardened steel locking bolts
Ext.dimension: W420 x D400 x H200mm
Fit 14" laptop



Electronic handheld override for no battery power opening and audit functions



ES1038





ES1038.GD

Room Safes Room Safes



Features:

Illuminated keypad Large LED display Visual and audio operating signals 3-6 digits code Mechanical key override Emergency handheld override for safe openings 200 last events audit trail Low battery indicator(by press button) Automatic lockout for 5 minutes after 3 tries Motorized locking system Scratch resistant powder coat finish Standard colors black and ivory

Specifications:

Operated 4×AA battery cells Two 19mm diameter hardened steel locking bolts Ext. dimension:W420xD370×H200mm Fit 15" laptop



Features:

Illuminated keypad Large LED display Visual and audio operating signals 3-6 digits code Mechanical key override Emergency handheld override for safe openings 200 last events audit trail Low battery indicator(by press button) Automatic lockout for 5 minutes after 3 tries Motorized locking system Scratch resistant powder coat finish Black and ivory colors

Specifications:

Operated 4 x AA battery cells Two 19mm diameter hardened steel locking bolts Ext.dimension:W420 x D400 x H200mm Fit 14" laptop



Electronic handheld override for no battery power opening and audit functions



Features:

Illuminated keypad Large LED display Visual and audio operating signals 3-6 digits code Mechanical key override Emergency handheld override for safe openings 200 last events audit trail Low battery indicator(by press button) Automatic lockout for 5 minutes after 3 tries Motorized locking system Scratch resistant powder coat finish Black and ivory colors

Specifications:

Operated 4 x AA battery cells Two 19mm diameter hardened steel locking bolts Ext.dimension:W410 x W350 x H150mm Fit 15" laptop







ES1040/Ivory



Electronic handheld override for no battery power opening and audit functions

Art.	Specifications	Color
ES1040	Internal LED light Internal power supply for charging (back of safe) To work with AV converted power instead of hatteries	Black/Ivory



Room Safes Room Safes



ES1030/Black

Features:

LED display Visual and audio operating signals 3-6 digits code Mechanical key override Low battery indicator(by press button) Automatic lockout for 5 minutes after 3 tries Motorized locking system Scratch resistant powder coat finish Standard colors black and ivory

Specifications:

Specifications: Operated 4×AA battery cells Two 19mm diameter hardened steel locking bolts Ext. dimension:W420×D370×H200mm Fit 15" laptop



ES1032/Drawer safe





Electronic handheld override for no battery power opening and audit functions



ES1034 / Mini safe

Features:

LED display

Visual and audio operating signals

3-6 digits code

Mechanical key override

Emergency handheld override for safe openings

100 last events audit trail

Low battery indicator(by press button)

Automatic lockout for 5 minutes after 3 tries Motorized locking system

Scratch resistant powder coat finish

Standard colors black and ivory

Specifications:

Operated 4×AA battery cells Two 19mm diameter hardened steel locking bolts Ext. dimension:W420×D400×H200mm Fit 15" laptop



Side opening

Features:

LED display Visual and audio operating signals 3-6 digits code Mechanical key override

Low battery indicator(by press button)

Automatic lockout for 5 minutes after 3 tries Motorized locking system

Scratch resistant powder coat finish Standard colors black and ivory

Specifications:

Operated 4×AA battery cells Two 19mm diameter hardened steel locking bolts Ext. dimension:W320× D260×H200mm Fit 12" laptop



ES1030/lvory

ES1030

Color Art. **Specifications**

Black/Ivory





General specifications:

45L capacity with solid door
Automatic defrosting
Cool preservation system
100% green & hazardous substances free (HSF)
11arge compartment for bottles and cans
1 small compartment for miniature bottles and snacks
Interior LED light with low rated power
Door lock is optional as per requirement
UK or Euro plug
CE approved


Technical data:

Power 220-240V,50/60Hz,65W
Power consumption 0.2 kWh/24h(A++)
Cooling temperature: 4- 6°C/8 - 12°C
Size:W550×D515×H423mm(include handle)
Size:W550×D480×H423mm(w/o including handle)
Net weight:25 kgs











Large compartment

Small compartment

Interior LED light

Minibars-Absorption Series

Minibars-Absorption Series

- ·CFC free,Eco-friendly
- ·Lower energy consumption
- ·Completely silent during working, quiet and comfortable
- ·The newest absorption cooling system, more effective cooling
- ·Long-life key parts,3 years warranty



General specifications:

30L capacity with glass door
Adjustable tempered glass shelves, safe and deluxe
Interior LED light with low rated power
Automatic defrosting
Reversible door
Door lock is available on request
UK or Euro plug
CE approved



General specifications:

30L capacity with foam door
Adjustable tempered glass shelves, safe and deluxe
Interior LED light with low rated power
Automatic defrosting
Reversible door with adjustable retainers
Door lock is available on request
UK or Euro plug
CE approved



Technical data:

Power 220-240V,50/60Hz,70W Power consumption 1.0kWh/24h Cooling temperature:5-7°C/8-10°C Size:W400×D410×H495mm Net weight:16.24 kgs



Technical data:

Power 220-240V,50/60Hz,70W Power consumption 0.75kWh/24h Cooling temperature:4-6°C/7-9°C Size:W400×D415×H495mm Net weight:12.56 kgs



General specifications:

40L capacity with glass door
Adjustable tempered glass shelves, safe and deluxe
Interior LED light with low rated power
Automatic defrosting
Reversible door
Door lock is available on request
UK or Euro plug
CE approved



General specifications:

40L capacity with foam door
Adjustable tempered glass shelves, safe and deluxe
Interior LED light with low rated power
Automatic defrosting
Reversible door with adjustable retainers
Door lock is available on request
UK or Euro plug
CE approved



Technical data:

Power 220-240V,50/60Hz,70W Power consumption 0.75kWh/24h Cooling temperature:5-7°C/8-10°C Size:W400×D440×H560mm Net weight:18.84 kgs



Technical data:

Power 220-240V,50/60Hz,70W Power consumption 0.75kWh/24h Cooling temperature:4-6°C/7-9°C Size:W400×D440×H560mm Net weight:14.4 kgs

Minibars-Thermoelectric Series Minibars-Thermoelectric Series

- ·CFC free,no ammonia,no freon,Eco-friendly
- ·Energy saving and good cooling performance
- $\cdot \text{No motor,} \\ \text{no moving parts,} \\ \text{completely silent during operation}$
- ·The most advanced semiconductor refrigeration technology
- ·Stable quality with 2 years warranty



General specifications:

30L capacity with glass door
Automatic defrosting
Adjustable tempered glass shelves,safe and deluxe
Frost-free electronic type thermostat system
Interior LED light with low rated power
Reversible door
Door lock is available on request
UK or Euro plug
CE approved



Technical data:

Power 220-240V,50/60Hz,55W Power consumption 0.5 kWh/24h Cooling temperature: 5 - 7°C/8 - 12°C Size:W400×D415×H495mm Net weight:15 kgs



General specifications:

30L capacity with solid door
Automatic defrosting
Adjustable tempered glass shelves,safe and deluxe
Frost-free electronic type thermostat system
Interior LED light with low rated power
Reversible door with adjustable retainers
Door lock is available on request
UK or Euro plug
CE approved



Technical data:

Power 220-240V,50/60Hz,55W Power consumption 0.24 kWh/24h Cooling temperature: 4 - 6°C/7 - 9°C Size:W400×D415×H495mm Net weight:11.5 kgs



General specifications:

40L capacity with glass door
Automatic defrosting
Adjustable tempered glass shelves,safe and deluxe
Frost-free electronic type thermostat system
Interior LED light with low rated power
Reversible door
Door lock is available on request
UK or Euro plug
CE approved



Technical data:

Power 220-240V,50/60Hz,55W Power consumption 0.5 kWh/24h Cooling temperature: 5 - 7 °C/8 - 12 °C Size:W400×D440×H560mm Net weight:17.5 kgs



General specifications:

40L capacity with solid door
Automatic defrosting
Adjustable tempered glass shelves,safe and deluxe
Frost-free electronic type thermostat system
Interior LED light with low rated power
Reversible door with adjustable retainers
Door lock is available on request
UK or Euro plug
CE approved



Technical data:

Power 220-240V,50/60Hz,55W Power consumption 0.24 kWh/24h Cooling temperature: 4 - 6°C/7 - 9°C Size:W400×D440×H560mm Net weight:13 kgs

Minibars-Absorption Series

Minibars-Absorption Series

- ·CFC free,Eco-friendly
- ·Lower energy consumption
- ·Completely silent during working, quiet and comfortable
- ·The newest absorption cooling system, more effective cooling
- ·Long-life key parts,3 years warranty



General specifications:

25L capacity with glass door
Adjustable tempered glass shelves,safe and deluxe
Interior LED light with low rated power
Automatic defrosting
Reversible door
Door lock is available on request
UK or Euro plug
CE approved



Technical data:

Power 220-240V,50/60Hz,70W Power consumption 1.0 kWh/24h Cooling temperature: 5 - 7°C/8 - 12°C Size:W400×D395×H440mm Net weight:15 kgs



General specifications:

25L capacity with foam door

Adjustable tempered glass shelves,safe and deluxe
Interior LED light with low rated power

Automatic defrosting

Reversible door

Door lock is available on request

UK or Euro plug

CE approved



Technical data:

Power 220-240V,50/60Hz,70W Power consumption 0.7 kWh/24h Cooling temperature: 4 - 6°C/7 - 9°C Size:W400×D395× H440mm Net weight:11.7 kgs



General specifications:

60L capacity with glass door
Automatic defrosting
Adjustable tempered glass shelves,safe and deluxe
Frost-free electronic type thermostat system
Interior LED light with low rated power
Reversible door
Door lock is available on request
UK or Euro plug
CE approved



Technical data:

Power 220-240V,50/60Hz,85W Power consumption 1.45 kWh/24h Cooling temperature: 5 - 7°C/8 - 12°C Size:W490×D490×H580mm Net weight:23.5 kgs



General specifications:

60L capacity with foam door
Automatic defrosting
Adjustable tempered glass shelves,safe and deluxe
Frost-free electronic type thermostat system
4 different sizes of door racks (0.2L/0.3L/0.5L/1.5L)
Interior LED light with low rated power
Reversible door with adjustable retainers
Door lock is available on request
UK or Euro plug
CE approved



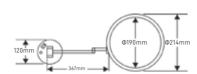
Technical data:

Power 220-240V,50/60Hz,85W Power consumption 0.95 kWh/24h Cooling temperature: 4 - 6°C/7 - 9°C Size:W490×D490×H580mm Net weight:19.5 kgs

Magnifying Mirrors

Magnifying Mirrors



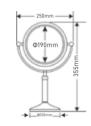


Features:

Twin arm LED light Mirror diameter 190mm AC110-240V

Chrome finish
Single sided mirror with 3 times magnification

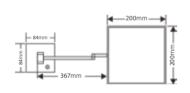




Features:

Desktop type
Double sided mirror
Plain and 3 times magnification
LED light
Mirror diameter 190mm
AC110-240V
Chrome finish





Features:

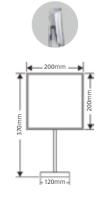
Twin arm LED light Ultra thin AC110-240V Mirror size 200×200mm

Brass material with chrome finish

Single sided mirror with 3 times magnification

ES3009





Features:

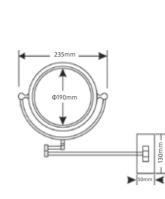
Free standing LED light Ultra thin

Single sided mirror with 3 times magnification
Operated by 4× AA batteries(Battery is not included)
Light automatically turn on/off when touch mirror button

Mirror size 200×200mm

Brass material with chrome finish





Features:

Free adjustment twin arm
Double sided mirror
Plain and 4 times magnification
Invisible screws
Rectangular base
Mirror diameter 190mm
Chrome finish





Features:

Free adjustment twin arm
Double sided mirror
Plain and 4 times magnification
Invisible screws
Round base
Mirror diameter 190mm
Chrome finish



Features:

Desktop design Double sided mirror Plain and 5 times magnification Height adjustment Mirror diameter 190mm Chrome finish

Weighing Scales



Features:

Battery-free Simply step on the central button to generate power 5mm safe tempered glass platform 3"LCD display
Auto zero and auto off functions
KG and LB selector Capacity up to 180kg/3961b Black color Dimensions:320×260×25mm



ES4430


Features:

Compact and ultra-slim design 106×51mm large LCD display with backlight High precision strain gauge sensors Auto zero and auto off functions 6mm safe tempered glass platform With brushed s/s faceplate Over load and low battery indication KG and LB selector Capacity up to 180kg/396lb Operated by 4×AAA batteries Dimensions:325×325×23mm




Features:

Compact and ultra-slim design 78×42mm large LCD display with backlight High precision strain gauge sensrs Auto zero and auto off functions 8mm safe tempered glass platform Over load and low battery indication KG and LB selector Capacity up to 180kg/3961b Power 2×AAA batteries Silver and black colors Dimensions 300×300×24mm



Art.	Specifications	Color
ES4410	LCD display,2×AAA batteries 8mm tempered glass	Black
ES4411	LCD display,2×AAA batteries 8mm tempered glass	Silver
ES4412	LCD display,Battery-free 5mm tempered glass	Black
ES4430	LCD display,4×AAA batteries 6mm tempered glass	S/S brushed





Emergency Torches









ES2113.GY

ES2113.GD

Features:

Patent design
Hotel special rechargeable torch
3W LED lamp with Taiwan chip
Compatible with both dry and lithium batteries
Charging and battery capacity indicator light
Battery lasts 8-10 hours, standby for 180 days
Brightness up to 80LM
Irradiation distance up to 30 meters
Service life more than 50,000 hours
Type-C charging interface
Matt black color
Size:W330×D330×H158mm



Patent design
Hotel special rechargeable torch
3W LED lamp with Taiwan chip
Compatible with both dry and lithium batteries
Charging and battery capacity indicator light
Battery lasts 8-10 hours, standby for 180 days
Brightness up to 80LM
Irradiation distance up to 30 meters
Service life more than 50,000 hours
Type-C charging interface
Matt black color

ES2113

Features:

Patures:
Patent design
Hotel special rechargeable torch
3W LED lamp with Taiwan chip
Compatible with both dry and lithium batteries
Charging and battery capacity indicator light
Battery lasts 8-10 hours, standby for 180 days
Brightness up to 80LM
Irradiation distance up to 30 meters
Service life more than 50,000 hours
Type-C charging interface
Matt grey color
Size:W330×D330×H158mm



Luminous sticker



Indicator light & Type-C charging interface



Size:W330×D330×H158mm

Magnet switch



External dimension



Operated by 3×AAA batteries or 1×1800mA lithium battery



Emergency Torches Emergency Torches



ES2119S



Wall-mounted design specially for hotel use LED light Automatic switch-on/off system -light is on by picking up -light is off by placing back Luminous sticker on the bracket Operated by 4×AAA batteries(Battery is not included) Black and silver colors Size:W32×D40×H130mm



ES2117R



ES2117B

Features:

Wall-mounted design specially for hotel use Kryton light Automatic switch-on/off system -light is on by picking up -light is off by placing back Luminous sticker on torch body Operated by 2×D batteries(Battery is not included) Black and red colors Size:W65×D53×H210mm







Automatic switch-on/off system -light is on by picking up -light is off by placing back Luminous sticker on the bracket Impact resistance bumpers on each end Operated by 2×D batteries(Battery is not included) Black and red colors Size:W67×D67×H233mm









Wall-mounted design specially for hotel use Rechargeable 13 LED lights,more brightness Automatic switch-on/off system -light is on by picking up -light is off by placing back Non-slip grip Operated by 3×AA batteries(Battery is not included) Charger is available on request Black and white colors Size:W60×D58×H195mm





Features:

Wall-mounted design specially for hotel use LED light
Automatic switch-on/off system -light is on by picking up -light is off by placing back Luminous indicator light Operated by 2×D batteries(Battery is not included) Black and white colors Size:W55×D48×H209mm

Docking Stations Alarm Clocks



ES9082





ES9085



Features:

Blue tooth,FM,AUX,alarm clock,calendar,temperature displaying functions Dual alarm clock function

Time settable auto-shut off function, the longest setting time up to 90 minutes 1A and 2A dual USB charging port

LED display with adjustable backlight brightness

Bluetooth 5.0 support lossless format music

The CR2032 battery supports the memory function when it's power-off Input AC 100-240V,50/60Hz,Output DC 5V,2A

Size:W110×D90×H65mm

CE approved

Features:

Electronically adjusted FM radio, receiving frequency 87.5 - 108MHz USB and Type-C ports are available for external charging 10W wireless charging function(Not available under the FM mode) AUX function is available for MP3,MP4,PC,PDA,etc LED display with adjustable backlight brightness Dual alarm clock function Support both bluetooth stereo music playback and bluetooth hands-free calls USB interface supports MP3 decoding music playback Time settable auto-shut off function SNOOZE and MUTE functions Size:L150×W90×H75mm CE approved

Features:

Hotel Bluetooth docking station Dual USB port, for charging devices Multi-level dimmable large LCD screen FM radio up to 30 channels Dual Alarm clock with snooze function Upright stand for placing a phone Built-in wireless Bluetooth music player High-quality stereo speaker system Optional anti-theft cable CE approved

Art.	Specifications	Color
ES9082	Blue tooth function Dual alarm Size:W110×D90×H65mm	Matt black
ES9083	Wireless charging function Dual alarm Size:L150×W90×H75mm	Matt black
ES9085	Dual USB ports Week is visible on screen 2*AAA batteries for clock backup memory Input AC110-240()Qubput DC9V2A Size:W128*D102*H80mm	Matt black
ES9087	Dual USB ports Calendar,temperature are visible on screen 2×AAA batteries for clock backup memory Input AC110-240V,Output DC5V 2A Size:W137×D125×H79mm	Matt black



ES9004

Features:

Features:

Alarm funtion

Glass body with silver chrome base

Silent when in working

Operated by 1×AA battery

Silver chrome body Silent when in working Alarm function Operated by 1×AA battery



Features: Wooden body with gold chrome base

Light is on when lift up from table Alarm function Mahogany colour Operated by 1×AA battery

Silent when in working



Features:

Wooden body with gold and silver chrome base Silent when in working Light is on when lift up from table Alarm function Black and mahogany colours Operated by 1×AA battery



Art.	Specifications	Color
ES9001	Ф100×D30×H100mm	Chrome
ES9002	L100×W30×H100mm	Chrome
ES9003	L99×W31×H125mm	Mahogany
ES9004	L93×W47×H137mm	Clear
ES9006	L100×W45×H123mm	Black
ES9007	L100×W45×H123mm	Mahogany

Room Bins



ES8505

Features:

Round shape Indoor sorting waste bin Powder coat finish outer layer Durable and waterproof inner liner Rubber rim at the bottom for floor protection 2×7.5L capacity Size: Φ250×H310mm



ES8502

Features:

Made and the second of the sec

Patented room use waste bin Double layer design Scratch resistant powder coat finish outer layer Fire retardant and waterproof inner liner L shape anti-slip foot pad, more elegant and beautiful Matt black color 1×8L capacity Size:L235×W145×H283mm



Features:

Patented environmental protection waste bin Double layer design Scratch resistant powder coat finish outer layer Fire retardant and waterproof inner liner L shape anti-slip foot pad, more elegant and beautiful Matt black color

2×8L capacity Size:L300×W235×H283mm



ES8506

Features:

Round shape Indoor sorting waste bin Powder coat finish outer layer Durable and waterproof inner liner Rubber rim at the bottom for floor protection 3×5L capacity Size: Φ250×H310mm



ES8502.GY

Features:

Patented room use waste bin Double layer design Scratch resistant powder coat finish outer layer Fire retardant and waterproof inner liner L shape anti-slip foot pad, more elegant and beautiful Matt grey color 1×8L capacity Size:L235×W145×H283mm



ES8501.GY

Features:

Patented environmental protection waste bin Double layer design Scratch resistant powder coat finish outer layer Fire retardant and waterproof inner liner L shape anti-slip foot pad, more elegant and beautiful Matt grey color 2×8L capacity Size:L300×W235×H283mm

Room Bins Room Bins



Features:

Round shape

Double layer,concealed rubbish bag

Powder coat metal inner layer, durable and fire resistant

Stainless steel outside

Rubber rim at the bottom for floor protection

Art.	Specifications	Color
ES8531	Round shape,ø200×H305mm,10L	Polished
ES8533	Round shape, \$\phi 225 \times H300mm, 12L	Brushed





Features:

Features:

Rectangular shape

Fingerprint resistant stainless steel body

Rubbish bag fixer on inner liner

Plastic inner liner, easy to clean and rust resistant

Rubber rim at the bottom for better protection

Quality stainless steel material Fire safe construction design Plastic liner for easy cleaning Different capacities are available

Art.	Specifications	Color
ES8018	φ170×H260mm,3L	Polished

φ205×H275mm,5L

φ250×H390mm,12L

Polished

Polished

Color



Features:

Smart design for room use Stainless steel and powder coat finishes Swing lid for tidy looking Rubber rim at the bottom for floor protection

Art.	Specifications	Color
ES8511	Round shape,ø200×H260mm,7L	Brushed
ES8512	Round shape,ø200×H260mm,7L	Black



ES8019

Features:

Features:

Soft close lid

Matt black finish outside

Plastic bag fixer on inner liner

Durable opening mechanism

Non slip, non marking base Different capacities are available

Art.

ES8019

ES8020

Soft close lid Fingerprint resistant Stainless steel with brusehd finish Plastic bag fixer on inner liner Durable opening mechanism Non slip, non marking base Different capacities are available

Art.	Specifications	Color
ES8061	φ190×H310mm,5L	Brushed
ES8062	φ230×H340mm,8L	Brushed
ES8063	φ250×H390mm,12L	Brushed



ES8517

61







Features: Smart design for room use Stainless steel and powder coat finishes Swing lid for tidy looking Rubber rim at the bottom for floor protection Different capacities are available

Art.	Specifications	Color
ES8515	Round shape,ø200×H300mm,10L	Black
ES8516	Round shape, \$\phi 200 \times H300mm, 10L	Brushed
ES8517	Round shape, o245×H300mm,14L	Black
ES8518	Round shape,ø245×H300mm,14L	Brushed



ES8063



Recycle room bin

Fingerprint resistant brushed stainless steel body Plastic inner liner,easy to clean and rust resistant Rubbish bag fixer on inner liner Rubber rim at the bottom for better protection

Art.	Specifications	Color
ES8519	ф230×H339mm,8L	Brushed
ES8520	L250×W200×H360mm,10L	Brushed



ES8064

Matt black ES8064 φ170×H250mm,3L ES8065 φ190×H310mm,5L Matt black ES8067 φ250×H390mm,12L Matt black

Specifications

Room Bins

Room Bins



ES8003









Features:

Oval shape

Double layer,concealed rubbish bag

Covered with coffee matted leatherette

Powder coat metal inner layer, durable and fire resistant

Fixed s/s ring on the top

Rubber rim at the bottom for floor protection

Features:

Round shape

Double layer,concealed rubbish bag

Covered with leatherette

Powder coat metal inner layer, durable and fire resistant

Fixed s/s ring on the top

Rubber rim at the bottom for floor protection

Art.	Specifications	Color
ES8003	Oval shape,L260×W190×H270mm,10L	Coffee
ES8005	Round shape,ø225×H270mm,10L	Brushed s/s
ES8006	Round shape, \$\phi 225 \times H270 mm, 10 L	Brown
ES8007	Round shape,ø225×H270mm,10L	Ivory

Features:

Oval shape

Double layer, concealed rubbish bag

Covered with leatherette

Powder coat metal inner layer, durable and fire resistant

Fixeds/s ring on the top

Rubber rim at the bottom for floor protection

Features:

Single layer

Covered with leatherette outside

Powder coat metal inside, durable and fire resistant

Fixed s/s ring on the top

Rubber rim at the bottom for floor protection

Art.	Specifications	Color
ES8010	Oval shape,L260×W190×H270mm,10L	Black powder
ES8011	Oval shape,L260×W190×H270mm,10L	Brown
ES8012	Oval shape,L260×W190×H270mm,10L	lvory
ES8015	Round shape,ø225×H280mm,10L	Black leatherette
ES8016	Oval shape,L255×W185×H270mm,10L	Brown

Features:

Round shape

Single wall design

Stainless steel and leatherette finishes $% \label{eq:continuous} % \label{eq$

Rubber rim at the bottom for floor protection

Art.	Specifications	Color
ES8521	ф200×H300mm,9L	Brushed
ES8522	ф200×H300mm,9L	Black
ES8523	ф200×H300mm,9L	Coffee brown



ES8026/Grey







Features: Durable pla

Durable plastic material Impact,scratch resistance Easy cleaning Black and ivory colors

Art.	Specifications	Color
ES8022	L275×W210×H316mm,14L	Ivory
ES8024	L275×W210×H316mm,14L	Black

Features:

Durable plastic material Fire retardant and impact resistance Waterproof and easy cleaning Black and grey colors

Art.	Specifications	Color
ES8503	L243×W155×H283mm,8L	Black
ES8504	L243×W155×H283mm,8L	Grey

Features:

Square shape Leatherette outer layer Powder coat metal inner liner Quick and easy to clean

Art.	Specifications	Color
ES8026	Top230×Bottom178×H300mm	Grey/Brown

Features:

Rectangular shape
Recycle room bin
Leatherette outer layer
Fire resistant metal inner liner
Concealed rubbish bag
Quick and easy to clean

Rubber leg at the bottom for floor protection

Art.	Specifications	Color
ES8028	Top385/260×Bottom345/210×H280mm	Coffee
ES8029	Top370/260×Bottom290/220×H275mm	Black

Features:

Rectangular shape Leatherette outer layer Plasic inner liner Concealed rubbish bag Quick and easy to clean

Art.	Specifications	Color
ES8027	Top263/193×Bottom222/155×H275mm	Coffee





Plastic inner liner

Lobby Bins

Lobby Bins





Features:

Rectangular shape
Fingerprint resistant
Plastic inner liner,easy to clean and rust resistant
Rubbish bag fixer on inner liner
Soft bumper at the bottom for better protection
30L capacity





Features:

ES8037

Designed for indoor applications Round shape Stainless steel lid with ashtray Brushed s/s and black powder coat finish Easy to empty and clean inner liner





ES8039 Features:

Designed for indoor applications Rectangluar shape Stainless steel lid with ashtray Brushed s/s and black powder coat finish Easy to empty and clean inner liner





Features:

Specially designed to use at hotel lobby
Brushed s/s frame
Quality marble basin on the top
Easy to empty and clean inner liner
Rubber pads at the bottom for floor protection

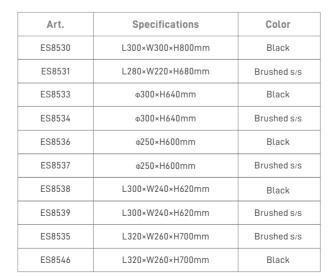


ES8034



Features:

Designed for indoor applications Round shape Stainless steel swivel lid Brushed s/s and black powder coat finish Easy to empty and clean inner liner







Features:

Rectangular shape
Ashtray on the top
Fingerprint resistant
Plastic inner liner, easy to clean and rust resistant
Rubbish bag fixer on inner liner
Soft bumper at the bottom for better protection
14L capacity





ES8041

Features:

ES8040

Designed for hotel lobby applications
Square shape
Black natural marble body
Polished s/s and gold chrome finish lid with ashtray
Plastic inner liner
Easy to empty and clean



Features:

Designed for hotel lobby applications Square shape Black and ivory natural marble body S/S brushed gold chrome frame Galvanized inner liner Easy to empty and clean



Features:

Designed for hotel lobby applications Square shape Black natural marble body,s/s brushed finish base and lid Galvanized inner liner Easy to empty and clean



Features:

Designed for hotel lobby applications
Rectangluar shape
Black and ivory natural marble body
Polished s/s and gold chrome finish base and lid
Galvanized inner liner
Easy to empty and clean

Art.	Specifications	Color
ES8032	L300×W300×H810mm	Brushed s/s
ES8040	L300×W300×H675mm	Gold chrome
ES8041	L300×W300×H675mm	Polished s/s
ES8042	L300×W300×H700mm	Brushed s/s
ES8043	L300×W300×H700mm	Gold chrome
ES8044	L360×W280×H680mm	Polished s/s
ES8045	L360×W280×H680mm	Gold chrome
ES8053	L320×W260×H700mm	Brushed s/s
ES8054	L320×W260×H700mm	Black

Public Area Bins Ice Buckets



Features:

Designed for indoor applications Square shape Galvanized inner liner Brushed s/s finish body and lid Easy to empty and clean

Features:

Designed for indoor applications Square shape Stainless steel lid with ashtray Galvanized inner liner Brushed s/s finish body Easy to empty and clean



ES8047



ES8051

Features:

Stainless steel brushed finish Round shape Big volume design Soft bumper at the bottom for floor protection



Designed for indoor applications Square shape Stainless steel body and lid with brushed finish Galvanized inner liner Easy to empty and clean



ES8049



ES8052

Features:

Designed for indoor applications Round shape Stainless steel swivel lid S/S black plating body and lid Plastic inner liner Rubber rim at the bottom for floor protection

Features:

Designed for indoor applications Rectangluar shape Stainless steel body and lid with brushed finish Galvanized inner liner Silk screen printing signs Easy to empty and clean



ES8050

Art.	Specifications	Color
ES8047	L300×W300×H750mm	Brushed s/s
ES8048	L310×W310×H800mm	Brushed s/s
ES8049	Ф420×H820mm	Brushed s/s
ES8050	Ф375×H760mm	Black
ES8051	L360×W360×H760mm	Brushed s/s
ES8052	L780×W350×H700mm	Brushed s/s



ES4003

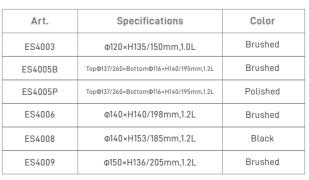
Features:

Double layer design Stainless steel material with brushed finish Leatherette wrapped on body and lid Ice tong is included 1.0L capacity



Features:

Single layer design Luxury leatherette fully wrapped outside Stainless steel insert Wooden handle on the lid Ice tong is included Base tray is optional on request 1.2Lcapacity





Features:

Double layer design Stainless steel material Brushed finish Concealed ice tong, convenient & space saving Durable handle 1.2L capacity



ES4009

Features:

Double layer design Stainless steel material Brushed finish Ice tong is included 1.2L capacity



ES4005B

Features:

Double layer design Stainless steel material Brushed and polished finishes are available Ice tong is included 1.2L capacity

Leather Products · Miffy Series










ES7214 Square tissue box L140×W140×H145mm Black,red and dark grey



ES7215 Coffee tray L520×W420×H90mm Black,red and dark grey




ES7216 lce bucket Φ120×H135/150mm,1.0L Black,red and dark grey



Notepad holder L163×W140×H20mm Black,red and dark grey



ES7218 Remote control holder W80×D92×H94mm Black,red and dark grey



ES7219 Candy box L150×W150×H25mm Black,red and dark grey



ES7230 Minibar tray L400×W300×H55mm Black,red and dark grey



ES8501.BKL Room sorting waste bin L300×W235×H283mm Black,red and dark grey



Leather Products-Symbol Series Classic Coffee Series







ES7201 Rectangular tissue box L240×W130×H65m Ivory & coffee



ES7202 Square tissue box L130×W130×H145mm Ivory & coffee



-

ES7204 Check in folder W240×H320mm lvory & coffee



ES7205 Notepad holder W130×H180mm Ivory & coffee



ES7206 Bill folder W140×H240mm Ivory & coffee



ES7207 Remote control folder W100×H220mm lvory & coffee



ES7208 Sachet holder L160×W82×H62mm Ivory & coffee



ES7209 Remote control holder W80×D70×H160mm lvory & coffee



ES7210 Minibar tray L400×W300×H30/60mm lvory & coffee



ES7211 Magazine rack W310×D90×H200mm Ivory & coffee



ES7235 Square tissue box L130×W130xH145mm Coffee



ES7239 Sachet tray L160×W130×H35/55mm Coffee



ES7243 Remote control stand W230×D65×H240mm Coffee



ES7247 Brochure stand W315×D100×H250mm Coffee



ES7236 Meeting pad W420×H320mm Coffee



ES7240 Guest directory W240×H320mm Coffee



ES7244 Remote control holder W80×D80×H170mm



ES7248 Brochure stand L240×W125×H65mm Coffee




ES7237 Jewellery box L210×W160×H60mm Coffee




ES7241 Stationary folder W240×H320mm Coffee



ES7245 Stationery box L260×W105×H45mm Coffee



ES7249 Blotter W550×H350mm Coffee



ES7238 Minibar tray L400×W330×H40mm Coffee



ES7242 Bill folder W130×H240mm Coffee



ES7246 Laundry list holder W260×H360mm Coffee



ES7250 Glass tray L250×W115×H18mm Coffee

Leather Products·Black Plus Series Element Series







ES7220 Rectangular tissue box L240×W125×H75mm Black



ES7221 Square tissue box L130×W130×H130mm Black



ES7222 Remote control holder W140×D75×H160mm Black



ES7223 Brochure stand L270×W105×H130/160mm Black



ES7224 Stationary folder W240×H320mm Black



ES7225 Guest directory W240×H320mm Black



ES7226 Check in folder W240×H320mm Black



ES7227 Notepad holder W140×H220mm Black



ES7228 Bill folder W140×H260mm Black



ES7229 Minibar list holder W120×H220mm Black



ES7255 Remote control holder W80×D80×H170mm Blue & white



ES7259 Check in folder W240×H320mm Blue & white



ES7256

Stationery box

Blue & white

L240×W130×H55mm

ES7260 Notepad holder W130×H190mm Blue & white



ES7257

Desk blotter

Blue & white

W465×H360mm

ES7261 Bill folder W140×H240mm Blue & white



ES7258

ES7262 TV Remote holder W105×H240mm Blue & white



ES7263 Sachet holder L80×W70×H50mm Blue & white



ES7264 Minibar tray L400×W300×H30mm Blue & white



ES7265 Square tissue box L130×W130×H145mm Blue & white



ES7266 Rectangular tissue box L240×W125×H65mm Blue & white

Leather Products-Combination Series Bamboo Series







In-room bin Top260/220×B195/155×H335mm Cream



Guest directory W240×H320mm



ES7272 Check in forder W240×H320mm



Notepad holder W130×H190mm





ES7288 Guest directory W240×H320mm Natural



ES7289 Notepad holder W140×H210mm Natural



ES7290 Square tissue box L125×W125×H135mm Natural



ES7274 Shoe tray L410×W305×H80mm Cream



ES7275 Stationery box L220×W100×H50mm Cream



ES7276 Cannister L100×W100×H80mm Cream



ES7277 Tea coffee box L225×W225×H150mm Cream



Rectangular tissue box L240×W125×H65mm Natural



ES7292 Alarm clock W190×D30×H100mm Natural



Amenities box L255×W200×H130mm Natural



ES7278 Square tissue box L130×W130×H135mm Cream



ES7279 Rectangular tissue box L240×W125×H70mm Cream



ES7280 Jewelry tray L340×W300×H25mm Cream



ES7281 Remote control holder W85×D70×H65/110mm Cream



ES7282 Sachet holder L150×W80×H30/50mm Cream



ES7294 Waste bin Top260/190×B220/150×H340mm



ES7295 Magazine rack W350×D100×H180mm



ES7296 Sachet holder L140×W65×H80mm Natural

Leather Products Wooden Products







Art.	Item name	Specifications	Color
ES6343	Leatherette kettle tray	W300×D200×H80mm	Black
ES6344	Leatherette kettle tray	W300×D400×H90mm	Grey
ES6341	Leatherette minibar tray	L460×W360×H50mm	Black
ES6342	Leatherette sachet trav	I 160×W130×H35/55mmt	Rlack





Art.	Item name	Specifications	Color
ES8087	Amenities box	W250×D200×H90mm	Brown
ES8088	Amenities box	W250×D300×H145mm	Black
ES8089	Amenities tray	L350×W248×H30mm	Sky blue

Art.	Item name	Specifications	Color
ES8120	DND sign	W100×H170mm	Red
ES8121	Door sign	W100×H170mm	Pink
ES8122	Door sign	W100×H170mm	White
ES8123	Door sign	W75×H135mm	Light blue







Art.	Item name	Specifications	Color
ES8078	Shoe basket	L400×W340×H85mm Blac	
ES8079	Shoe basket	L330×W220×H230mm	Black
ES8080	Shoe basket	L345×W265×H35/80mm	Coffee
ES8124	Jewelry box	L210×W160×H60mm	Black














Art.	Item name	Specifications	Color
ES7301	In-room bin	Top260×220/B190×150×H300mm	Black
ES7302	Magazine rack	W260×D125×H105/255mm	Black
ES7303	Turndown tray	L340×W240×H30/60mm	Black
ES7304	Service tray	L400×W280×H40mm	Black
ES7305	Square tissue box	L125×W125×H135mm	Black
ES7306	Rectangular tissue box	L240×W125×H70mm	Black
ES7307	Candy box	Top100×100/B80×80×H60mm	Black
ES7308	Tea/coffee box	L150×W80×H30/50mm	Black

Art.	Item name	Specifications	Color
ES8096	Square tissue box	L140×W140×H145mm,MDF	Mahogany
ES8097	Rectangular tissue box	L246×W135×H74mm,MDF	Mahogany
ES8099	Magazine rack	W205×D120×H160mm,MDF	Black
ES8101	Magazine rack	W265×D80×H155mm,MDF	Mahogany
ES8103	Remote control holder	W120×D95×H180mm,MDF	Mahogany



Art.	Item name	Specifications	Color
ES8095	Turndown	L458×W358×H50mm,MDF	Black
ES8104	Service tray	L395×W290×H40mm,MDF	Black
ES8105	Service tray	L470×W320×H25mm,MDF	Walnut







Art.	Item name	Specifications	Color
ES8090	Amenities tray	L360xW250×H60mm,MDF	Mahogany
ES8091	Amenities tray	L330×W220×H50mm,Solid wood	Walnut
ES8092	Amenities box	L251×W204×H152mm.MDF	Mahogany
ES8093	Amenities box	L275×W275×H100mm.MDF	Black

Amenities Holders: Resin Realace Series





ES7087 Bath salt holder L80×W80×H70mm Black & grey



ES7089 Regtangular tissue box L240×W125×H60mm Black & grey



ES7091 Amenities tray L350×W250×H25mm Black & grey



ES7093 Square tissue box L135×W135×H145mm Black & grey



ES7088 Liquid soap dispenser L70×W70×H120mm Black & grey



ES7090 Sachet holder L160×W80×H60mm Black & grey



ES7092 Amenities box W260×D220×H75mm Black & grey



ES7094 Ice bucket Ф180×H200mm Black & grey

Amenities Holders · Acrylic Matt Black Series







ES7025 Square tissue box L130×W130×H135mm Matt black



ES7026 Rectangular tissue box L240×W120×H60mm Matt black





ES7028 Sachet holder L150×W80×H55/80mm Matt black



ES7030 Remote control holder W70×D65/90×H150mm Matt black



ES7031 Soap dish L90×W90×H10mm Matt black



.

ES7034 Amenities box W270×D210×H65mm Matt black



ES7040 Towel tray L235×W146×H49mm Matt black



ES7053 Vase L49×W49×H174mm Matt black



ES7054 Bath salt holder L90×W90×H60/80mm Matt black



ES7055 Notepad holder L120×W120×H33mm Matt black



ES7056 Magazine rack W275×D110×H188mm Matt black




ES7057 Liquid soap dispenser L70×W70×H120/180mm Matt black



ES6416/ES6417 Glass tumbler TopΦ80×BΦ52×H100mm,250ml Light blue/light purple



ES7048 Tumbler tray L210×W105×H18mm White



ES7050 Soap dish L90×W90×H10mm White



ES7051 Amenities box W284×D210×H65mm White



ES7052 Towel tray L208×W104×H18mm White



ES7058 Cannister L90×W90×H115mm White



ES7059 Square tissue box L130×W130×H145mm White



ES7060 Rectangular tissue box L240×W135×H70mm White



ES7061 Liquid soap dispenser L105×W50×H100/160mm White



ES7062 Vase L49×W49×H174mm White



ES6416/ES6417 Glass tumbler TopФ80×BФ52×H100mm,250ml Light blue/light purple







ES7074 Liquid soap dispenser L70×W70×H120/180mm Grayish white



ES7075 Cannister L90×W90×H115mm Grayish white



ES7076 Tumbler tray L250×W165×H30mm Grayish white



ES7077 Amenities box W250×D185×H95mm Grayish white



ES7078 Amenities holder L300×W90×H8mm Grayish white



ES7079 Amenities tray L300×W110×H25mm Grayish white



ES7080 Soap dish L89×W89×H15mm Grayish white



ES7081 Square tissue box L130×W130×H145mm Grayish white



ES7082 Rectangular tissue box L240×W135×H70mm Grayish white



ES6416/ES6417 Glass tumbler TopΦ80×BΦ52×H100mm,250ml Light blue/light purple



ES7063 Vase L49×W49×H180mm Charcoal grey



ES7064 Rectangular tissue box L250×W130×H60mm Charcoal grey



ES7065 Towel tray L218×W148×H14mm Charcoal grey



ES7066 Amenities box W210×D240×H77mm Charcoal grey



ES7067 Amenities tray L320×W220×H30mm Charcoal grey



ES7068 Square tissue box L130×W130×H145mm Charcoal grey



ES7069 Bath salt holder L70×W70×H70/90mm Charcoal grey



ES7070 Liquid soap dispenser L105×W50×H100/160mm Charcoal grey



ES7071 Remote control holder L145×W65×H90mm Charcoal grey



ES7072 Tumbler tray L230×W110×H10mm Charcoal grey




ES7073 Soap dish L90×W90×H10mm Charcoal grey



ES6416/ES6417 Glass tumbler TopΦ80×BΦ52×H100mm,250ml Light blue/light purple

Amenities Holders·Resin Glossy Black Series

Resin White Crystal Series







ES7001 Square tissue box L135×W132×H145mm Black



ES7002
Bath salts container
L90×W80×H100mm
Black



ES7003 Soap dish L80×W80×H17mm Black



ES7004 Vase L53×W53×H180mm



ES7005 Liquid soap dispenser L90×W80×H90mm Black



ES7006 Amenities holder L285×W250×H38mm Black



ES7007 Towel tray L230×W150×H20mm Black



ES7008 Amenities tray L340×W210×H25mm Black



ES7009 Amenities box W265×D215×H80mm Black



ES7018 Waste bin L198×W198×H245mm Black



ES6418/ES6419/ES6420 Glass tumbler ΤορΦ70×ΒΦ78×H84mm,260ml Transparent/Amber/Smoky gray



ES7019 Square tissue box L127×W127×H100mm White



ES7020 Vase ΤορΦ55mm×BΦ64×H180mm White



ES7021 Liquid soap dispenser L90×W80×H90/150mm



ES7022 Bath salts container L90×W80×H90/100mm



ES7023 Soap dish L115×W80×H24mm White



ES7024 Amenities tray L320×W110×H30mm White




ES7090 Waste bin Φ226×H253mm White



ES7091 Amenities box W255×D216×H75mm White

Baby Cribs





Features:

European class A beech wood Two heights adjustable Easy folding design Full-size mattress 4×2.5"castor(2 w/locks) Natural finish L1000×W670×H980mm



2.5"lockable wheel Height adjustable



Easy folding up



Class A beech wood



Good air permeability



SGS test report



ES6120 Flat sheet 350TC white polycotton sateen fabric 1cm hemming each side Size:L145×W115cm



ES6121 Blanket 250gsm flannel Red color with cartoon printing Size:L140×W100cm



ES6122 Waterproof fitted sheet 100% polyester brushed fabric 140gsm fiber cotton filling With elastic band each corner Size:L96×W62cm



ES6123
Mattress
100% polyester Jacquard fabric
25 density/60 hardness sponge
Anti-sweat liner,anti-slip point plastic cloth
Two-way metal zipper
Size:L95.5×W63×H6cm



ES6124
Pillow insert
350TC white polycotton sateen fabric
Microfiber velvet filling
5cm height double edges design
Size:L50×W38cm



ES6125 Duvet insert 233TC 100% cotton down-poof fabric 200gsm microfiber velvet filling Size:L125×W115cm

Luggage Racks





Features:

Heavy duty design
4 black durable straps
Easy fold-up
Made of solid wood
Mahogany color

Art.	Specifications	Color
ES6029	W610×D460×H520mm	Mahogany
ES6030	W610×D460×H520/610mm	Mahogany



Features:

Strong metal frame with tube Φ25mm Silver chrome finish 4 black durable straps Easy fold-up

Art.	Specifications	Color
ES6023	W680×D420×H530/715mm	Silver chrome
ES6024	W680×D420×H530mm	Silver chrome



Features:

Rectangular tube frame, more stronger Stainless steel with brushed finish Invisible welding joint, better workmanship 4 black durable straps Easy fold-up

Art.	Specifications	Color
ES6031	W600×D470×H530mm	Brushed
ES6032	W600×D470×H530/640mm	Brushed



Features:

Strong metal frame with tube ©25mm Black powder coat finish 4 black durable straps Easy fold-up

Art.	Specifications	Color
ES6035	W680×D420×H530/715mm	Matt black
ES6036	W680×D420×H530mm	Matt black



Features:

Rectangular tube frame,more stronger Steel with matt black finish Invisible welding joint,better workmanship 4 black durable straps Easy fold-up

Art.	Specifications	Color
ES6033	W600×D470×H530mm	Matt black
ES6034	W600×D470×H530/640mm	Matt black

Wooden Hangers Wooden Hangers



ES0019R Coat hanger Width 44.5cm,thickness 4.5cm Silver hook, Anti-slip rubber tube



ES0019F Coat hanger Width 44.5cm,thickness 4.5cm Silver hook,Anti-slip rubber teeth Natural wood

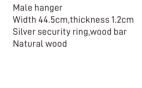




ES6616 Male hanger Width 44.5cm,thickness 2.0cm Silver hook, Anti-slip rubber teeth Natural wood



ES6620 Female hanger Width 44.5cm,thickness 2.0cm Silver hook and clips Natural wood



ES6612



ES0020R Coat hanger Width 44.5cm,thickness 4.5cm Silver hook, Anti-slip rubber tube Mahogany



ES0020F Coat hanger Width 44.5cm,thickness 4.5cm Silver hook, Anti-slip rubber teeth Mahogany



ES6613 Male hanger Width 44.5cm,thickness 1.2cm Silver security ring, Anti-slip rubber tube Mahogany



ES6617 Male hanger Width 44.5cm,thickness 2.0cm Silver hook, Anti-slip rubber teeth Mahogany



ES6621 Female hanger Width 44.5cm,thickness 2.0cm Silver hook and clips Mahogany



ES0021R Coat hanger Width 44.5cm,thickness 4.5cm Matt nickel-plating hook,rubber tube Full matt black



ES6618 Male hanger Width 44.5cm,thickness 2.0cm Matt nickel-plating hook,rubber tube Full matt black



ES6622 Female hanger Width 44.5cm,thickness 2.0cm Matt nickel-plating hook and clips Full matt black



ES6623 Kids hanger Width 32cm,thickness 2.0cm Matt nickel-plating hook,rubber tube Full matt black



ES6624 White/ES6625 Black Satin hanger Silver hook,width 39cm White,Black

Features:

Square head

38cm long

Soft brush with hanging strap Better workmanship



ES6630 Black/ES6631 White Laundry hanger Plastic material Width 40.5cm,height 23.5cm White,Black



Features: Round head Soft brush with hanging strap Better workmanship Natural wood,mahogany,matt black





Features: Square head With hanging strap Better workmanship Natural wood,mahogany,matt black 38cm long

Rollaway Extra Beds



Standing type design specially for hotel room use Strong tubular frame,more stable Can be stored upright to save space Wooden headboard 20cm thick full-size spring mattress Heavy duty wheels



Features: Specially designed for hotel room use Strong tubular frame,more stable 12cm thick white sponge mattress Wooden headboard
Heavy duty wheels
Easy to fold and unfold



Features:
Specially designed for hotel room use
Strong tubular frame,more stable
12cm thick sponge mattress
Wooden headboard
Heavy duty wheels Easy to fold and unfold



Features:

Specially designed for hotel room use Strong tubular frame,more stable 9cm thick sponge mattress Heavy duty wheels Easy to fold and unfold

Art.	Specifications	Color
ES7706	12 cm mattress,L1930×W940×H450/570mm	Grey
ES7707	20 cm mattress,L2000×W1000×H520/720mm	Grey
ES7708	12 cm mattress,L1930×W940×H400/520mm	Grey
ES7710	9 cm mattress,L1930×W940×H400/510mm	Blue

Sign Stands





ES5301

Features:

Stainless steel material with polished finish Size:L305×W425×H1305mm



Features: Stainless steel material with gold chrome finish Size:L835×W630×H1220mm



Stainless steel material with gold chrome finish Size:L640×W450×H1250mm



ES5302

Features: Stainless steel material with polished finish Size:L500×W740×H1550mm



ES5303

Features: Stainless steel material with gold chrome finish Size:L460×W380×H1350mm

Luggage Carts Luggage Carts



Stainless steel construction with high quality brushed finish Red carpet

8"pneumatic wheels

2 fixed castors and 2 swivel castors

Bumper is wrapped around at the edge of the platform

Hanging bar on the top

Loading capacity up to 200kgs Size:L1100×W650×H1930mm



Features:

Stainless steel construction with high quality polished finish Black carpet

8"pneumatic wheels

2 fixed castors and 2 swivel castors

Bumper is wrapped around at the edge of the platform

Hanging bar on the top

Loading capacity up to 200kgs

Size:L1140×W670×H1900mm



Features:

Stainless steel construction with gold chrome finish

Blue carpet

8"pneumatic wheels

2 fixed castors and 2 swivel castors Bumper is wrapped around at the edge of the platform

Hanging bar on the top

Loading capacity up to 200kgs Size:L1100×W650×H1930mm

Stainless steel construction with high quality brushed finish

8"pneumatic wheels

2 fixed castors and 2 swivel castors

Bumper is wrapped around at the edge of the platform

Loading capacity up to 200kgs Size:L1000×W500×H1720mm

ES5023

Stainless steel construction with gold chrome finish Red carpet

6"solid wheels

2 fixed castors and 2 swivel castors

Bumper is wrapped around at the edge of the platform

Hanging bar on the top

Loading capacity up to 200kgs Size:L1100×W610×H1880mm



Features:

Stainless steel construction with gold chrome finish

Red carpet

8"pneumatic wheels

2 fixed castors and 2 swivel castors

Bumper is wrapped around at the edge of the platform

Hanging bar on the top

Loading capacity up to 200kgs

Size:L1100×W650×H1930mm



Features:

Grey carpet

Hanging bar on the top



Features:

Stainless steel construction with gold chrome finish

Red carpet

8"pneumatic wheels

Foldable design

Replaceable carpet

Loading capacity up to 50kgs Size:L500×W390×H1200mm



Features:

Stainless steel construction with gold chrome finish

Red carpet

8"pneumatic wheels

Foldable design

Replaceable carpet

Loading capacity up to 50kgs

Size:L500×W380×H1200mm



Features:

Metal construction with powder coat finish

White color

6"solid wheels

2 fixed castors and 2 swivel castors

Bumper is wrapped around at the edge of the platform Loading capacity up to 150kgs

Size:L1360×W760×H1730mm



ES5014

Stainless steel construction with polished finish

Black carpet

8"pneumatic wheels

Foldable design

Replaceable carpet

Loading capacity up to 50kgs

Size:L500×W390×H1200mm



Features:

Stainless steel construction with gold chrome finish

Red carpet

6"solid wheels

2 fixed castors and 2 swivel castors

Bumper is wrapped around at the edge of the platform

Loading capacity up to 200kgs

Size:L1050×W610×H900mm



Features:

Metal construction with powder coat finish

Brown color

6"solid wheels

2 fixed castors and 2 swivel castors

Bumper is wrapped around at the edge of the platform Loading capacity up to 150kgs

Size:L1220×W580×H1700mm

Stanchions Umbrella Racks



Art.	Specifications	Color
ES5361	Tubeφ51×Baseφ350×H880mm	Polished
ES5362	TubeΦ51×BaseΦ350×H880mm,A3 signage	Polished
ES5363	TubeΦ51×BaseΦ350×H880mm	Matt black
ES5364	TubeΦ51×BaseΦ350×H880mm,A3 signage	Matt black



Art.	Specifications	Color
ES5357	TubeΦ63×BaseΦ350×H910mm,3m belt length	Polished
ES5358	TubeΦ63×BaseΦ350×H910mm,3m belt length	Brushed
ES5359	TubeΦ63×BaseΦ350×H910mm,3m belt length	Gold
ES5360	TubeΦ51×BaseΦ350×H910mm,3m belt length	Matt black



Art.	Specifications	Color
ES5353	TubeΦ70×BaseΦ360×H1050mm,3m belt length	Polished
ES5354	TubeΦ70×BaseΦ360×H1050mm,3m belt length	Brushed
ES5355	TubeΦ70×BaseΦ360×H1050mm,3m belt length	Gold
ES5356	TubeΦ50×BaseΦ360×H1050mm,3m belt length	Matt black



Art.	Specifications	Color
ES5350	Tubeφ50×Baseφ320×H1000mm	Polished
ES5351	Tubeφ50×Baseφ320×H1000mm	Brushed
ES5352	TubeΦ50×BaseΦ320×H1000mm	Gold



Features: Designed for outdoor use Heavy base, more stable Wind-resistant design Polished stainless steel finish Size:Ф250×H1080mm



Features: Ashtray and dustbin are designed in one Heavy base, more stable Wind-resistant design S/S brushed and powder coat finish Size:L335×W310×H1175mm



Features: Designed for outdoor use Heavy base,more stable Wind-resistant design S/S brushed and powder coat finish Size:L210×W210×H1200mm



ES5409

Features: Black powder coat finish 12 umbrellas to place Size:L560×W300×H860mm

ES5420

ES5421



Features: Stainless steel brushed finish 15 umbrellas to place Size:L430×W280×H510mm

Features:

Stainless steel polished finish Size:L1220×W560×H1700mmm







Room Service Trolleys Housekeeping Trolleys







Features: Stainless steel construction with brushed finish

Foldable design MDF table top Mahogany color Hot box is not included Size:1080×910×760mm



Stainless steel construction with brushed finish Foldable design MDF table top Mahogany color Hot box is not included Size:925×845×760mm



Features:

Stainless steel construction with brushed finish Foldable design MDF table top Black color Hot box is not included Size:1070×910×745mm



Features:

Non-electrical Stainless steel construction with brushed finish Size:L445×W360×H515mm



ES5405



Features:

Electrical type,220-240V,50/60Hz,500W Stainless steel construction with brushed finish Size:L380×W370×H480mm



ES5410

Features:

Detachable design hot box storage rack Stainless steel with brushed finish 4 solid wheels Size:L1065×W450×H1600mm

Features:

Electrical type,220-240V,50/60Hz,500W Stainless steel with brushed finish Size:L445×W360×H515mm





ES5033

Features:

Metal construction with powder coat finish 4 corner bumpers 6"solid wheels 2 fixed castors and 2 swivel castors Size:L900×W450×H1100mm

Features:

Compact design for space saving Stainless steel and wood frame construction 4 corner bumpers 6"non-mark solid wheel 2 fixed castors and 2 swivel castors Amenities compartment on the top Loading capacity up to 100kgs Size:L1170×W460×H1250mm





Features:

Metal construction with powder coat finish 4 corner bumpers 6"solid wheels 2 fixed castors and 2 swivel castors Shipped unassembled Size:L1380×W450×H1060mm



Durable plastic material 6"solid wheels 2 fixed castors and 2 swivel castors Loading capacity up to 100kgs Size:L1200×W550×H1215mm



ES5039



ES5035

Features:

Stainless steel construction Convenient 3 shelves and 2 durable bags 4 corner bumpers 6" solid wheels 2 fixed castors and 2 swivel castors Removable amenities holder on the top Loading capacity up to 100kgs Size:L1350×W500×H1190mm



Durable plastic material 2 durable bags each side 4 corner bumpers 8"solid wheels 2 fixed castors and 2 swivel castors Lockable door Loading capacity up to 100kgs Size:L1560×W580×H1250mm




ES5037

Features:

Stainless syell construction with brushed finish 2 durable bags with multi-sunctional pockets 4 corner bumpers 8"solid wheels 2 fixed castors and 2 swivel castors Loading capacity up to 100kgs Size:L1470×W490×H1230mm





Linen Trolleys Cleaning Carts



Features:

Durable plastic material Impact and scratch resistance 6" non-mark solid wheels Size: L950×W690×H857mm

Available colors

● Black ● Ivory ● Coffee



Metal tubular frame with powder coat finish Foldable design Replaceable bags Solid wheels Size:L770×W500×H985mm





Features:

Stainless steel tubular frame Replaceable bags Solid wheels Size:L900×W650×H850mm



Features:

Foldable design Strong plastic material Replaceable bags Non-mark solid wheels Easy to assemble Size:L710×W660×H950mm





ES5242

Features:

Strong plastic material, more durable Stylish aluminum frame Non-mark solid wheels, free moving Detachable buckets Easy to assemble Grey color Size:L1090×W425×H920mm



Features:

Strong plastic material, more durable Multi-purpose design Non-mark solid wheels,free moving Replaceable bags Easy to assemble Black color Size:L1300×W550×H1000mm



Features:

Single bucket design Strong plastic material 20L capacity Non-mark solid wheels Easy to assemble Size:L630×W270×H675mm



Features:

Double bucket design Strong plastic material 34L capacity Reversible handle Non-mark solid wheels Easy to assemble Size:L710×W430×H930mm



Features:

CAUTION

WETFLOOR

ES5226

Single bucket design Strong plastic material 36L capacity Non-mark solid wheels Easy to assemble Size:L610×W420×H930mm



Features:

Durable plastic material Impact and rust resistance Handle at each side Push-down lid design Quick and easy to clean 25L capacity Grey color Size:L335×W285×H440mm



ES5231 Features:

Durable plastic material Impact and rust resistance Reinforced pedal and base Quick and easy to clean 45L capacity Grey color Size:L410×W400×H600mm



ES5225

Features:

Stainless steel brushed finish Foldable to save storage space Customized contents on request



Features:

Durable plastic material Foldable to save storage space Customized contents on request Size:W300×D470×H570mm



Size:W235×D300×H600mm

Bathroom Hardwares





ES9301 Towel rack W600×D220×H120mm Matt black



ES9302 Towel bar W600×D81×H55mm Matt black



ES9305 Towel hook W55×D60×H55mm Matt black



ES9310 Towel ring W260×D85×H30mm Matt black



ES9303 Toilet roll holder W160×D75×H55mm Matt black



ES9304 Toilet roll holder for phone W187×D120×H80mm Matt black



ES9306 Wall glass soap holder W148×D136×H55mm Matt black



ES9307 Wall toilet brush W148×D136×H340mm Matt black



ES9308 Tumbler holder W129×D116×H94mm Matt black



ES9309 Corner shower holder W305×D215mm Matt black



ES9016 Cloth line Ф92×H35mm Matt black



ES9023 Cloth line W88×D45×H88mm Matt black

Bathroom Hardwares

Bathroom Hardwares



ES9312 Towel Shelf W600×D210×H117mm Polished



ES9316 Towel rail W600×D72×H48mm Polished



ES9326 Towel rack W600×D205×H104mm Polished



ES9327 Towel bar W600×D72×H25mm Polished



ES9311 Ring/Base diameter 160/55mm Polished



ES9317 Toilet roll holder with cover W144×D115×H151mm Polished



ES9329 Toilet roll holder W210×D70×H25mm Polished



ES9332 Toilet roll holder W170×D105×H100mm Polished



ES9318 Robe hook W48×D72×H48mm Polished



ES9321 Toilet roll holder W158×D71×H55mm Polished



ES9330 Tumbler holder W110×D73×H96mm Polished



ES9331 Wall toilet brush W138×D115×H339mm Polished



ES9320 Wall toilet brush W144×D155×H335mm Polished



ES9325 Wall toilet brush W89×D124×H383mm Polished



ES9328 Robe hook W25×D45×H45mm Polished



ES9323 Wall soap dish W109×D128×H56mm Polished



ES9324 Tumbler holder W67×D107×H100mm Polished



ES9335 / ES9335A ES9335B / ES9335C ES9335D / ES9335E / ES9335F Length300 / 350mm Length400 / 450mm Length500 / 550 / 600mm

Grab rail

TubeΦ32mm Polished



ES9336 Angled grab rail TubeΦ32mm W400×H200mm Polished



ES9015 Cloth line Φ92×H35mm Polished



ES9022 Cloth line W88×D45×H88mm Polished



ES9334 Wall mounted grab rail TubeФ32mm W600×H185mm Polished



ES9333 Corner shower basket W220×D220×H65mm Chrome

Bottle Brackets

Bottle Brackets



2×500ml capacity S/S #304 matt black Size:W145×D72×H180mm



3×500ml capacity S/S #304 matt black Size:W220×D72×H180mm



2×500ml capacity S/S #304 brushed finish Size: W150×D72×H180mm



3×500ml capacity S/S #304 brushed finish Size:W220×D72×H180mm



1×500ml capacity S/S #304 matt black Size:W74×D72×H180mm



2×500ml capacity S/S #304 matt black Size:W145×D72×H180mm



3×500ml capacity S/S #304 matt black Size:W220×D72×H180mm



1×500ml capacity S/S #304 brushed finish Size: W74×D72×H180mm



2×500ml capacity S/S #304 brushed finish Size: W145×D72×H180mm



3×500ml capacity S/S #304 brushed finish Size:W220×D72×H180mm

Soap Dispensers Umbrellas



Features:

Specially designed for liquid soap Volume 300ml Liquid level window Easy installation and refilling Silicone pump, more durable Long-life spring up to 300,000 time Lockable with key





Features:

Specially designed for liquid soap Volume 2×300ml Liquid level window Easy installation and refilling Silicone pump,more durable Long-life spring up to 300,000 times Lockable with key



ES9217

ш	Time.	ı
п	Ш	
п	ы	
	"	Į

Features:

ES9218

١ ١			
:			

Specially designed for liquid soap Translucent strong PC material Volume 2×200ml Easy installation and refilling Silicone pump,more durable Long-life spring up to 300,000 times Lockable with key

Art.	Specifications	Color
ES9211	W65×D75×H185mm	White
ES9212	W120×D75×H185mm	White
ES9217	W62×D60×H198mm	Dark grey
ES9218	W130×D60×H198mm	Dark grey
ES9011	W104×D95×H150mm,500ml	Polished
ES9012	W112×D114×H200mm,800ml	Polished





ES9012

ES9011

Features: Stainless steel material Polished finish 500ml and 800ml capacities



Art.	Specifications	Color
ES9421	L130×W130×H130mm,#304 S/S	Polished
ES9422	L250×W130×H73mm,#304 S/S	Polished



Features:

23" Black color 8K carbon fiber ribs

Curved handle with rubberized finish Automatic open button on the handle Logo printing is available on request

Available colors



Features:

27'' Blue color

Sunscreen fabrics 8K carbon fiber ribs

Straight wood handle with brown color

Brushed bronze automatic opening button Logo printing is available on request

Available colors

Art.

ES9341

ES9342

ES9343

ES9344

● Black ● Coffee ● Darkred ● Navy ● Blue

Specifications

23" hotel room umbrella

30" golf umbrella

27" hotel room umbrella

30" golf umbrella

Color

Black

Silver

Blue

Black



ES9342

Carbon fiber ribs and rods

Automatic open button on the handle

Logo printing is available on request

Black
 Coffee
 Dark red
 Navy
 Blue

Curved foam handle

Available colors

Features:

Silver color

Features:

Black color

Sunscreen fabrics 8K carbon fiber ribs

Straight wood handle with brown color

Brushed bronze automatic opening button Logo printing is available on request

Available colors

● Black ● Coffee ● Dark red ● Navy ● Blue



Bag is available on request

ES9421	L130×W130×H130mm,#304 S/S	Polished
ES9422	L250×W130×H73mm,#304 S/S	Polished

Part of References

Alpen Capital Binkowski Resort

Benessere Hotel Baguio Country Club Bayview Park Hotel

Best Western Hotel Horizon

Best Western Kampen Hotel Norway

Brentwood Elements Venture Corporation

Canario Hotel

Camelback Resort

Centric Hotel

Camaya Coast

Cape Point Hotel Gambia

Carana Beach Chalets Seychelles

Care Luxury Hotels& Resorts

Century Hotel

Club Med Sanya

Conrad Manila

Concorde Hotel Doha Coral Strand Seychelles

Crystal Hotels

Crosswinds

Cowne Plaza Narita

Crowne Plaza Norwest Sydney

Dolmen Hotel Malta

Drukwilling Resort

Delta Hotel Doha

Dusit D2 City Centre Bahrain

Denis Island, Seychelles

Diamond Hotel

Double Tree Hotel Bangkok

Dusit Thani Hotel

Empire Hotels & Resorts Hk

Epg Hotels & Resorts

Exchange Regency

F1 Hotel

Five Palm Jumeirah Dubai

Filinvest Development Corp.

Grand Hotel Des Bains Kempinski St.moritz Ag

Grand Hotel Du Golfe

Grand Astoria Hotel

Grand Hyatt Doha

Grand Hyatt Hotel Seoul

Grand Heritage Doha Hotel And Spa

Grand Royal London Hyde Park

Hotel Lopota

Haian Riverfront Hotel Danang

Horizons Bleus Senegal

Hotel Jal Tower Dubai

Hotel Granada Johor Bahru

Hilton Salwa Beach Resort

Hilton Bangkok

Hilton Berlin

Hilton Belgrade Serbia

Holiday Inn Bangkok Sathorn

Holiday Inn Pune Hingewadi

Holiday Inn Sukhumvit

Holiday Inn Suva Fiji

Holiday Inn Sydney

Holiday Inn Vana Nava Hua Hin

Holiday Inn Express Almaty

Hotel Adlon Kempinski Berlin

Hotel Agorà Italy

Hotel Kia Ora Resort & Spa

Hotel Clover Asok Bangkok

Hotel Granada Johor Bahru Hyatt Burny Vladivostok

Hyatt City Of Dreams Manila

Hyatt Regency Calgary

Hyatt Regency Vladivostok Golden Horn

Hampton By Hilton Chile

Hampton By Hilton Cali Colombia

Ibis Styles On Macpherson

Invesco Hotel Lebanon

Indigo Hotel Bangkok

Intercontinental Doha

Intercontinental Dhaka

Intercontinental Sydney

Intercontinental Nairobi

Jebel Ali International Hotels

Kappa Resort

Kempinski Hotel & Residences Palm Jumeirah

Le Meridien Doha

Luxent Hotel

Lotte Hotel Guam

Mövenpick Al Bida

Mövenpick Hotel Riyadh

Mövenpick Residences Al Khobar

Mövenpick Resort Al Marjan Island

Madinah Marriott Hotel

Marriott Manila

Millennium Airport Hotel Madinah

Millennium Plaza Hotel Dubai

Mercure Legian Bail

Merweb Hotel

Mandalayhill Resort Hotel Myanmar

Mandarin Oriental Hyde Park London

Microtel Inn & Suites

Magnaga Waters Beach Resort

Nemcastle Hotel Lagos

New World Manila Bay Hotel

Nexus Villas & Suites Karambunai

Novotel Arica

Novotel Ibis & Adagio Fujairah

Novotel Visakhapatnam Varun Beach

Outrigger Guam Beach Resort

Omerset Software Park Xiamen

Ovolo Kowloon

Pullman Sharjah

Pullman Lima Miraflores

Palladium Hotels & Resorts Park Hyatt Saigon Hotel

Park Hyatt Sydney

Park Inn Radisson Clark

Palazzo Fiuggi

Parque España

Paseo Penthouse Philippine Tarsier

Protea Hotel Garden City

Palazzo Tirso Cagliari - M Gallery

Quantum Hotel & Resorts

Riyadh Hospital

Radisson Blu Hotel Kuwait

Radisson Blu Hotel Rivadh

Radisson Hotel Brunei Darussalam

Rosetta

Rembrandt

Ruebush Garden Hotel Batumi

Residence Inn Kuwait

Richmonde Hotel

Robinsons Land Corp.

Roosje Van De Kaap, South Africa

Royal Singi Hotel

Ruposhi Bangla Hotel

St.regis Bora Bora Resort

St.regis Dubai The Palm

St.regis Monogram

Sands Of Triboa Resort & Spa

Savoy Hotel Boracay

Sea View Bay Huayuan Hotel

Seashell Julaia Hotel & Resort

Shangri-la Hotel Manila

Shangri-la Hotel At The Shard London

Shangri-la's Villingili Resort & Spa, Maldives

Sheraton Hotel Lagos, Nigeria

Sheraton Laguna Guam Resort

Sheraton Los Angeles San Gabriel

Part of References

Sheraton Yantai Golden Beach Resort Shunhe Paton International Hotel

Skotel Alpine Resort New Zealand

Sofitel Angkor Phokeethra Golf & Spa Resort Sofitel Fiji Resorts & Spa

Sofitel Hotel Philippine Plaza

Sofitel Krabi Phokeethra Golf & Spa Resort

Sofitel Phnom Penh Phokeethra

Sugarland Hotel

Sensory Park Urban Hotel

Sunroute Hotels Malta

Sapphire Plaza Hotel Doha

Sunset Coast Samui Resort & Villa Sydney Boutique Hotel

Signarure Retreats Hotel Azul Ocean Club

The Lindis Group

The Terraces Resort The Iveys Hotel

The Accord Metropolitan Chennai

The Grand Napat Thailand The Heritage Hotel Manila

The Macau Roosevelt

The Montcalm London The Royal Sands Koh Rong Resort

The Royal Riviera Hotel

The Sydney Harbour Marriott Hotel

The Waverley International Hotel

The Westin Resorts Guam The Westin Singapore

Tumaris Hotel

Te Moana Tahiti Resort Tunamaya Beach & Spa Resort

Two Seasons Boracay

Varu Island Resort Vilnius Grand Resort

Villa Julia Resort

Warwick Hotel Doha Western Hotel Ghayathi

W Hotel Santiago

Wisdomrose Hotel Wirgan Hotel Al Noor

Wirgan Hotel Al Azizyah

Wyndham Grand Regency Doha Wyndham Grand Xiamen Haicang

Wyndham Istanbul Kalamis Marina